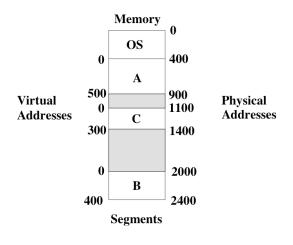
# Last Class: Memory Management

- Uniprogramming
- Static Relocation
- Dynamic Relocation





CS377: Operating Systems

Lecture 13, page 1

# **Today: Paging**

Processes typically do not use their entire space in memory all the time.

#### **Paging**

- 1. divides and assigns processes to fixed sized *pages*,
- 2. then selectively allocates pages to frames in memory, and
- 3. manages (moves, removes, reallocates) pages in memory.



## Paging: Motivation & Features

90/10 rule: Processes spend 90% of their time accessing 10% of their space in memory.

- => Keep only those parts of a process in memory that are actually being used
- Pages greatly simplify the hole fitting problem
- The logical memory of the process is contiguous, but pages need not be allocated contiguously in memory.
- By dividing memory into fixed size pages, we can eliminate external fragmentation.
- Paging does not eliminate internal fragmentation (1/2 page per process)

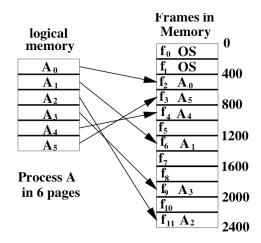


CS377: Operating Systems

Lecture 13, page 3

# Paging: Example

Mapping pages in logical mem to frames in physical memory





## Paging Hardware

• **Problem:** How do we find addresses when pages are not allocated contiguously in memory?

#### Virtual Address:

- Processes use a virtual (logical) address to name memory locations.
- Process generates contiguous, virtual addresses from 0 to size of the process.
- The OS lays the process down on pages and the paging hardware translates virtual addresses to actual physical addresses in memory.
- In paging, the virtual address identifies the page and the page offset.
- page table keeps track of the page frame in memory in which the page is located.

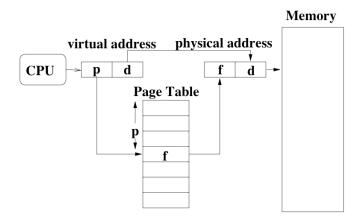


CS377: Operating Systems

Lecture 13, page 5

# Paging Hardware

Translating a virtual address to physical address





## Paging Hardware

- Paging is a form of dynamic relocation, where each virtual address is bound by the paging hardware to a physical address.
- Think of the page table as a set of relocation registers, one for each frame.
- Mapping is invisible to the process; the OS maintains the mapping and the hardware does the translation.
- Protection is provided with the same mechanisms as used in dynamic relocation.



CS377: Operating Systems

Lecture 13, page 7

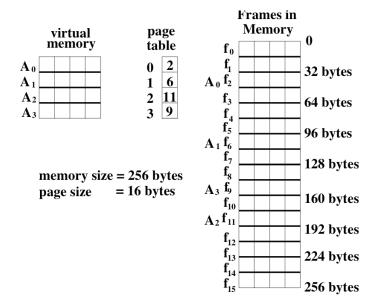
# Paging Hardware: Practical Details

- Page size (frame sizes) are typically a power of 2 between 512 bytes and 8192 bytes per page.
- Powers of 2 make the translation of virtual addresses into physical addresses easier. For example, given
- virtual address space of size  $2^m$  bytes and a page of size  $2^n$ , then
- the high order *m-n* bits of a virtual address select the page,
- the low order *n* bits select the offset in the page

p d p: page number m-n d: page offset



## Address Translation Example





CS377: Operating Systems

Lecture 13, page 9

# Address Translation Example

- How big is the page table?
- How many bits for an address. Assume we can address 1 byte increments?
- What part is p, and d?
- Given virtual address 24, do the virtual to physical translation.



## Address Translation Example

- How big is the page table?
  - 16 entries
- How many bits for an address. Assume we can address 1 byte increments?
  - 8 bits, 4 for page and 4 for offset
- What part is p, and d?
- Given virtual address 24, do the virtual to physical translation.
  - p=1, d=8
  - f=6, d=8



CS377: Operating Systems

Lecture 13, page 11

# Address Translation Example

- How many bits for an address? Assume we can address only 1 word (4 byte) increments?
- What part is p, and d?
- Given virtual address 13, do the virtual to physical translation.
- What needs to happen on a context switch?



#### Address Translation Example

- How many bits for an address? Assume we can address only 1 word (4 byte) increments?
  - 6 bits, 4 for page, 2 for offset
- What part is p, and d?
- Given virtual address 13, do the virtual to physical translation.
  - p=3, d=1 (virtual)
  - F=9, offset=1 (physical)
- What needs to happen on a context switch?
  - Need to save the page table in PCB. Need to restore the page table of new process.



CS377: Operating Systems

Lecture 13, page 13

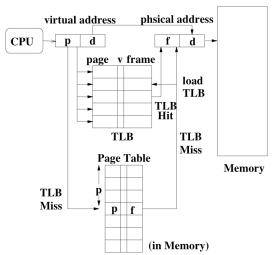
# Making Paging Efficient

How should we store the page table?

- **Registers:** Advantages? Disadvantages?
- **Memory:** Advantages? Disadvantages?
- **TLB:** a fast fully associative memory that stores page numbers (key) and the frame (value) in which they are stored.
  - if memory accesses have locality, address translation has locality too.
  - typical TLB sizes range from 8 to 2048 entries.



#### The Translation Look-aside Buffer (TLB)



v: valid bit that says the entry is up-to-date



CS377: Operating Systems

Lecture 13, page 15

# Costs of Using The TLB

- What is the effective memory access cost if the page table is in memory?
- What is the effective memory access cost with a TLB?

A large TLB improves hit ratio, decreases average memory cost.



# Costs of Using The TLB

- What is the effective memory access cost if the page table is in memory?
  - ema = 2 \* ma
- What is the effective memory access cost with a TLB?
  - ema = (ma + TLB) \* p + (2ma + TLB) \* (1-p)

A large TLB improves hit ratio, decreases average memory cost.



CS377: Operating Systems

Lecture 13, page 17

#### Initializing Memory when Starting a Process

- 1. Process needing k pages arrives.
- 2. If *k* page frames are free, then allocate these frames to pages. Else free frames that are no longer needed.
- 3. The OS puts each page in a frame and then puts the frame number in the corresponding entry in the page table.
- 4. OS marks all TLB entries as invalid (flushes the TLB).
- 5. OS starts process.
- 6. As process executes, OS loads TLB entries as each page is accessed, replacing an existing entry if the TLB is full.



# Saving/Restoring Memory on a Context Switch

- The Process Control Block (PCB) must be extended to contain:
  - The page table
  - Possibly a copy of the TLB
- On a context switch:
  - 1. Copy the page table base register value to the PCB.
  - 2. Copy the TLB to the PCB (optionally).
  - 3. Flush the TLB.
  - 4. Restore the page table base register.
  - 5. Restore the TLB if it was saved.
- **Multilevel Paging:** If the virtual address space is huge, page tables get too big, and many systems use a multilevel paging scheme (refer OSC for details)



CS377: Operating Systems

Lecture 13, page 19

# **Sharing**

Paging allows sharing of memory across processes, since memory used by a process no longer needs to be contiguous.

- Shared code must be reentrant, that means the processes that are using it cannot change it (e.g., no data in reentrant code).
- Sharing of pages is similar to the way threads share text and memory with each other.
- A shared page may exist in different parts of the virtual address space of each process, but the virtual addresses map to the same physical address.
- The user program (e.g., emacs) marks text segment of a program as reentrant with a system call.
- The OS keeps track of available reentrant code in memory and reuses them if a new process requests the same program.
- Can greatly reduce overall memory requirements for commonly used applications.



# Summary

- Paging is a big improvement over segmentation:
  - They eliminate the problem of external fragmentation and therefore the need for compaction.
  - They allow sharing of code pages among processes, reducing overall memory requirements.
  - They enable processes to run when they are only partially loaded in main memory.
- However, paging has its costs:
  - Translating from a virtual address to a physical address is more timeconsuming.
  - Paging requires hardware support in the form of a TLB to be efficient enough.
  - Paging requires more complex OS to maintain the page table.



CS377: Operating Systems

Lecture 13, page 21