Last Class: CPU Scheduling

- Pre-emptive versus non-preemptive schedulers
- Goals for Scheduling:
 - Minimize average response time
 - Maximize throughput
 - Share CPU equally
 - Other goals?

• Scheduling Algorithms:

- Selecting a scheduling algorithm is a policy decision consider tradeoffs
- FSCS
- Round-robin
- SJF/SRTF
- MLFQ
- Lottery scheduler



CS377: Operating Systems

Lecture 5, page 1

Today: Threads

- What are threads?
- Where should we implement threads? In the kernel? In a user level threads package?
- How should we schedule threads (or processes) onto the CPU?



CS377: Operating Systems

Processes versus Threads

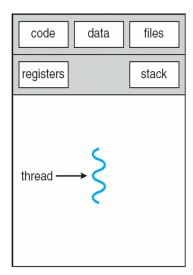
- A process defines the address space, text, resources, etc.,
- **A thread** defines a single sequential execution stream within a process (PC, stack, registers).
- Threads extract the *thread of control* information from the process
- Threads are bound to a single process.
- Each process may have multiple threads of control within it.
 - The address space of a process is shared among all its threads
 - No system calls are required to cooperate among threads
 - Simpler than message passing and shared-memory



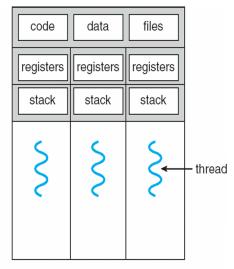
CS377: Operating Systems

Lecture 5, page 3

Single and Multithreaded Processes







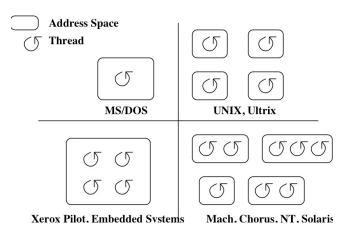
multithreaded process



CS377: Operating Systems

Classifying Threaded Systems

Operating Systems can support one or many address spaces, and one or many threads per address space.





CS377: Operating Systems

Lecture 5, page 5

Example Threaded Program

```
main()
                                                    One possible
   global in, out, n, buffer[n];
                                                    memory layout:
   in = 0; out = 0;
                                                                static data
   fork_thread (producer());
   fork_thread (consumer());
                                                                 heap
                                                                         thread 2
producer
                                                          SP.
   repeat
                                                                         thread 1
      nextp = produced item
      while in+1 mod n = out do no-op
      buffer[in] = nextp; in = (in+1) \mod n
                                                                   text
consumer
                                                          PC.
   repeat
      while in = out do no-op
                                                                 Memory
      nextc = buffer[out]; out = (out+1) mod n
      consume item nextc
```

• Forking a thread can be a system call to the kernel, or a procedure call to a thread library (user code).



CS377: Operating Systems

Kernel Threads

- A kernel thread, also known as a lightweight process, is a thread that the operating system knows about.
- Switching between kernel threads of the same process requires a small context switch.
 - The values of registers, program counter, and stack pointer must be changed.
 - Memory management information does not need to be changed since the threads share an address space.
- The kernel must manage and schedule threads (as well as processes), but it can use the same process scheduling algorithms.
- → Switching between kernel threads is slightly faster than switching between processes.



CS377: Operating Systems

Lecture 5, page 7

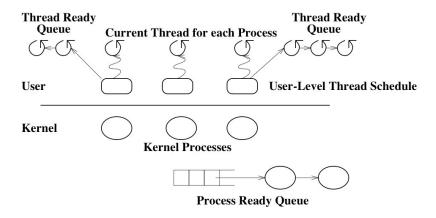
User-Level Threads

- A **user-level thread** is a thread that the OS does *not* know about.
- The OS only knows about the process containing the threads.
- The OS only schedules the process, not the threads within the process.
- The programmer uses a *thread library* to manage threads (create and delete them, synchronize them, and schedule them).



CS377: Operating Systems

User-Level Threads





CS377: Operating Systems

Lecture 5, page 9

User-Level Threads: Advantages

- There is no context switch involved when switching threads.
- User-level thread scheduling is more flexible
 - A user-level code can define a problem dependent thread scheduling policy.
 - Each process might use a different scheduling algorithm for its own threads.
 - A thread can voluntarily give up the processor by telling the scheduler it will *yield* to other threads.
- User-level threads do not require system calls to create them or context switches to move between them
 - → User-level threads are typically much faster than kernel threads



CS377: Operating Systems

User-Level Threads: Disadvantages

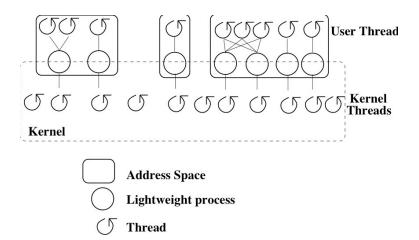
- Since the OS does not know about the existence of the user-level threads, it may make poor scheduling decisions:
 - It might run a process that only has idle threads.
 - If a user-level thread is waiting for I/O, the entire process will wait.
 - Solving this problem requires communication between the kernel and the user-level thread manager.
- Since the OS just knows about the process, it schedules the process the same way as other processes, regardless of the number of user threads.
- For kernel threads, the more threads a process creates, the more time slices the OS will dedicate to it.



CS377: Operating Systems

Lecture 5, page 11

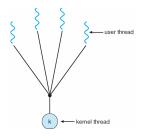
Example: Kernel and User-Level Threads in Solaris

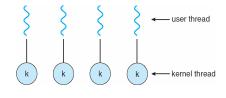


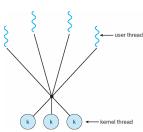


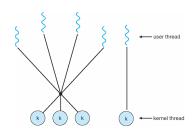
CS377: Operating Systems

Threading Models









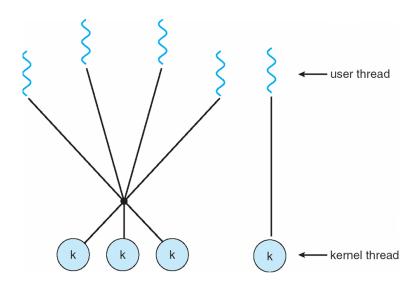
Many-to-one, one-to-one, many-to-many and two-level



CS377: Operating Systems

Lecture 5, page 13

Two-level Model





CS377: Operating Systems

Thread Libraries

- Thread library provides programmer with API for creating and managing threads
- Two primary ways of implementing
 - Library entirely in user space
 - Kernel-level library supported by the OS



CS377: Operating Systems

Lecture 5, page 15

Pthreads

- May be provided either as user-level or kernel-level
- A POSIX standard (IEEE 1003.1c) API for thread creation and synchronization
- API specifies behavior of the thread library, implementation is up to development of the library
- Common in UNIX operating systems (Solaris, Linux, Mac OS X)
- WIN32 Threads: Similar to Posix, but for Windows



CS377: Operating Systems

Java Threads

- Java threads are managed by the JVM
- Typically implemented using the threads model provided by underlying OS
- Java threads may be created by:
 - Extending Thread class
 - Implementing the Runnable interface



CS377: Operating Systems

Lecture 5, page 17

Examples

```
Pthreads:
    pthread_attr_init(&attr); /* set default attrributes */
    pthread_create(&tid, &attr, sum, &param);

Win32 threads
ThreadHandle = CreateThread(NULL, 0, Sum, &Param, 0, &ThreadID);

Java Threads:

Sum sumObject = new Sum();
Thread t = new Thread(new Summation(param, SumObject));
t.start(); // start the thread
```



CS377: Operating Systems

Summary

- Thread: a single execution stream within a process
- Switching between user-level threads is faster than between kernel threads since a context switch is not required.
- User-level threads may result in the kernel making poor scheduling decisions, resulting in slower process execution than if kernel threads were used.
- Many scheduling algorithms exist. Selecting an algorithm is a policy decision and should be based on characteristics of processes being run and goals of operating system (minimize response time, maximize throughput, ...).



CS377: Operating Systems